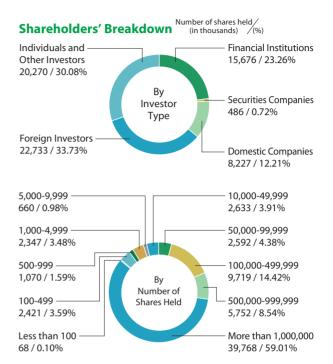
Stock Data

Number of Shares Authorized———	150,000,000 shares
Number of Shares Issued————	67,394,568 shares
Number of Shareholders ————	———18.866 shareholders

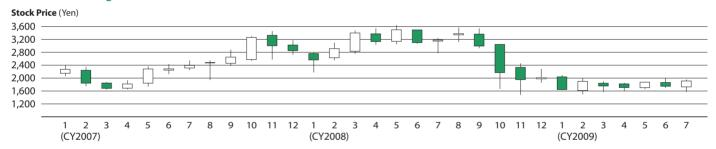
Major Shareholders

Major Shareholders	Number of Shares Held (in thousands)	Investment Ratio		
Crossroad Limited	6,771	10.97		
The Master Trust Bank of Japan ,Ltd. (Trust Account)	4,568	7.40		
Japan Trustee Services Bank, Ltd. (Trust Account)	4,399	7.13		
Japan Trustee Services Bank, Ltd. (Trust Account 4G)	3,123	5.06		
Kenzo Tsujimoto	2,206	3.57		
Goldman Sachs & Co. REG	1,958	3.17		
Yoshiyuki Tsujimoto	1,669	2.70		
Haruhiro Tsujimoto	1,546	2.51		
Ryozo Tsujimoto	1,545	2.50		
Morgan Stanley & Company Inc.	1,506	2.44		

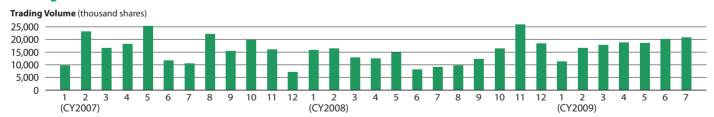
Note : Capcom owns 5,660 thousand stocks as treasury stocks.
The stocks owned by the company are excluded from the above list.



Stock Price Range



Trading Volume



11 Year Trend of Stock Price and Trading Volume

	1999.3	2000.3	2001.3	2002.3	2003.3	2004.3	2005.3	2006.3	2007.3	2008.3	2009.3
Stock Price	1,080	4,700	3,580	3,470	1,033	1,032	1,047	1,209	1,692	3,400	1,746
High	1,280	6,140	4,360 (5,100)	4,460	3,860	1,685	1,246	1,450	2,445	3,490	3,640
Low	667	970	2,935 (2,975)	2,400	999	857	884	1,000	1,110	1,660	1,475
Trading Volume	6,859,000	76,522,000	54,022,000	59,785,000	69,891,000	109,458,000	90,897,000	93,992,000	137,965,000	191,793,900	179,636,900

Note: 1 Stock prices are adjusted for stock splits, up to fiscal year ended March 31, 2000.

² Stock prices in brackets and stock prices up to fiscal year ended March 31, 2000 are those quoted on the Osaka Securities Exchange Co., Ltd.

Capcom Investor Relations Website http://ir.capcom.co.jp/english/

We have been focusing on IR activities by providing our shareholders and investors with timely and updated information through our website. The CAPCOM IR website provides a whole range of information, such as interviews with developers and analysts' consensus, in addition to stock information and management strategies.







Capcom's IR website has been highly acclaimed in various website rankings for the extensiveness of information it provides and its ease of use.

What's New

Appearing in the center of the IR top page, the What's New section lists notable new IR information and has an RSS (Really Simple Syndication) option which sends new information and press releases out using an RSS feed, enabling users to view the latest information as soon as it becomes available.

Business Strategy & IR Data

The market environment of Capcom's businesses and its strategies for the future are explained in detail by using a combination of graphs and text. Unit sales of Capcom's popular game software and other such information are presented in an easy-to-understand format by using many images and videos.



Capcom IR Mail

Register your email address here to receive information about press releases and financial results by e-mail.

Mobile Phone Access http://m-ir.jp/c/9697



In addition to financial result summaries and stock information, Capcom's closing stock price and latest press release information can be obtained by accessing the Capcom website from a mobile phone. If you have a mobile phone that reads QR codes (two-dimensional bar codes), scan the image on the left for easy access to the site.

* See your mobile phone manual for information on how to scan QR codes. * This service supports only Japanese.